Network Access Analysis

Dental Wellness Plan Delta Dental of Iowa

SFY24 - Q2

Created with the Quest Analytics Suite Copyright © 2003-24 Quest Analytics, LLC. Prosthodontist

Access Overview 30 Miles

Contents

Report Contents DWP Members: DWP All Providers, DWP Members: DWP General Dentist, DWP Members: DWP Oral Surgeon, DWP Members: DWP Endodontist, DWP Members: DWP Me

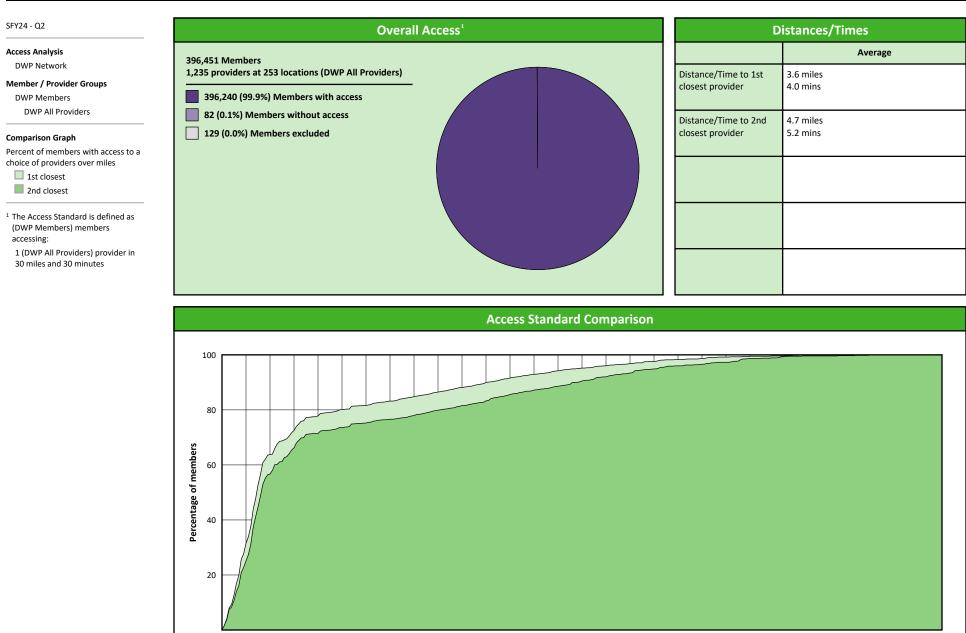
DWP Members: DWP All Providers, DWP Members: DWP Primary Care Dentist, DWP Members: DWP Oral Surgeon, DWP Members: DWP Endodontist, DWP Members: DWP DWP Prosthodontist

DWP Members: DWP All Providers, DWP Members: DWP Primary Care Dentist, DWP Members: DWP Oral Surgeon, DWP Members: DWP Endodontist, DWP Members: DWP Primary Care Dentist, DWP Members: DWP Oral Surgeon, DWP Members: DWP Endodontist, DWP Members: DWP Primary Care Dentist, DWP Members: DWP Oral Surgeon, DWP Members: DWP Endodontist, DWP Members: DWP Primary Care Dentist, DWP Members: DWP Oral Surgeon, DWP Members: DWP Endodontist, DWP Members: DWP Primary Care Dentist, DWP Members: DWP Oral Surgeon, DWP Members: DWP Member DWP Prosthodontist

DWP Primary Care Dentist Access Map	. 24
DWP Oral Surgeon Access Map	5
DWP Endodontist Access Map	5
DWP Periodontist Access Map	7
DWP Prosthodontist Access Map	3
DWP Orthodontist Access Map	Э
Access Summary By State)
Access Summary By City	L

DWP Members: DWP Endodontist, DWP Members: DWP Endodontist, DWP Members: DWP Periodontist, DWP Members: DWP Periodontist, DWP Members: DWP Periodontist, DWP Members: DWP Memb Prosthodontist, DWP Members: DWP Prosthodontist, DWP Members: DWP Prosthodontist, DWP Members: DWP Orthodontist, DWP Members: DWP All Providers

Access Overview 30 Miles - All Providers

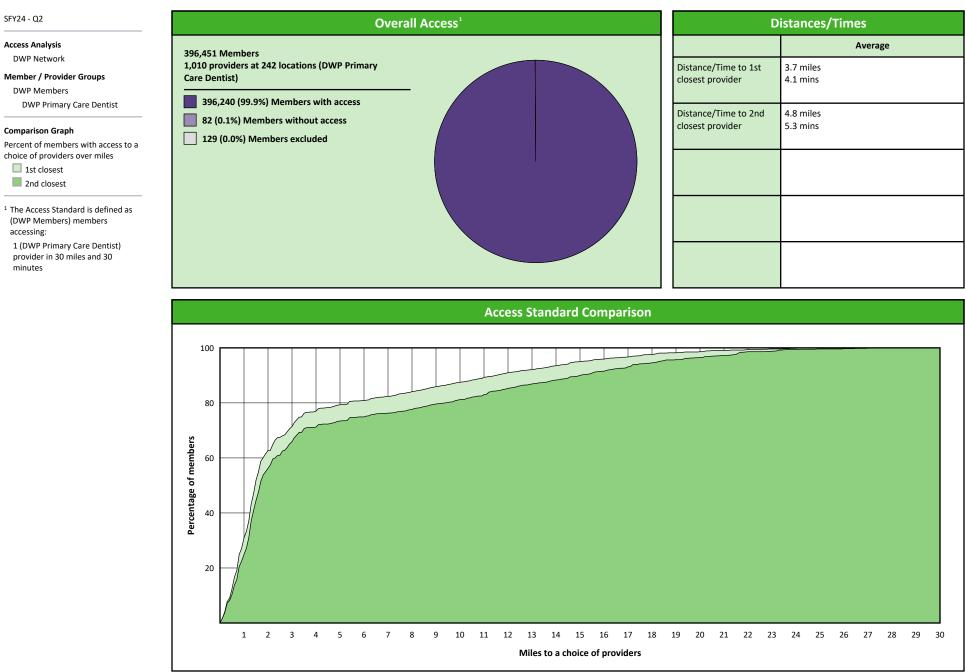


2 3 4 5 6 7 8 9 10 11 12 13 14 15 16 17 18 19 20 21 22 23 24 25 26 27 28 29 30 Miles to a choice of providers


© 2024 Quest Analytics, LLC.

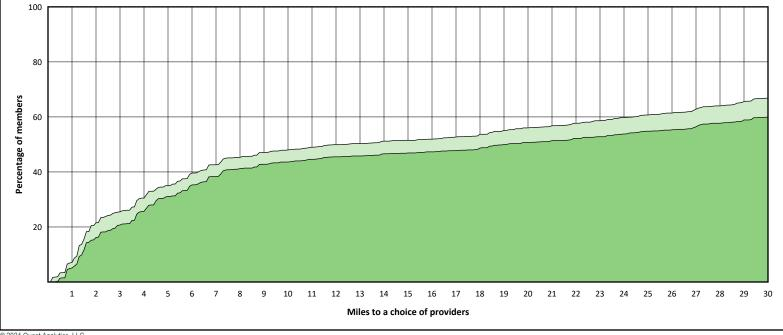
1

Access Overview 30 Miles - Primary Care Dentists

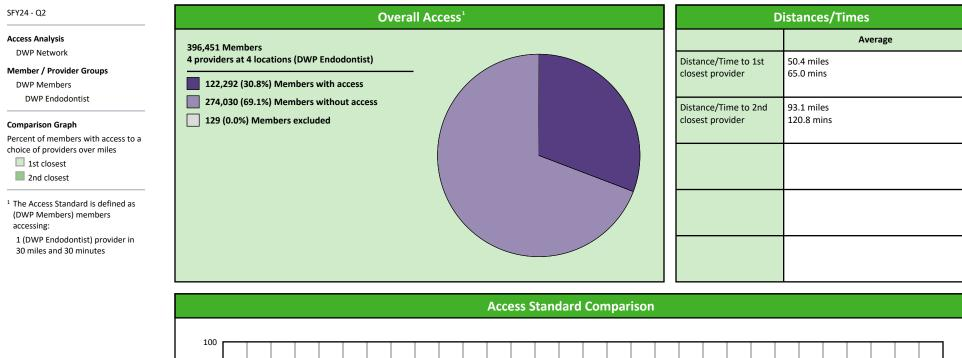


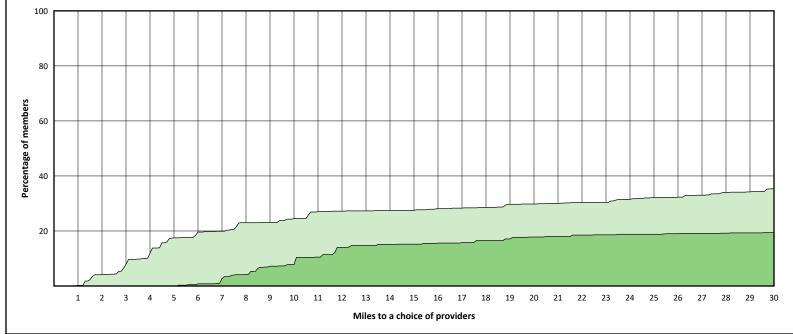
Access Overview 30 Miles - Oral Surgeon



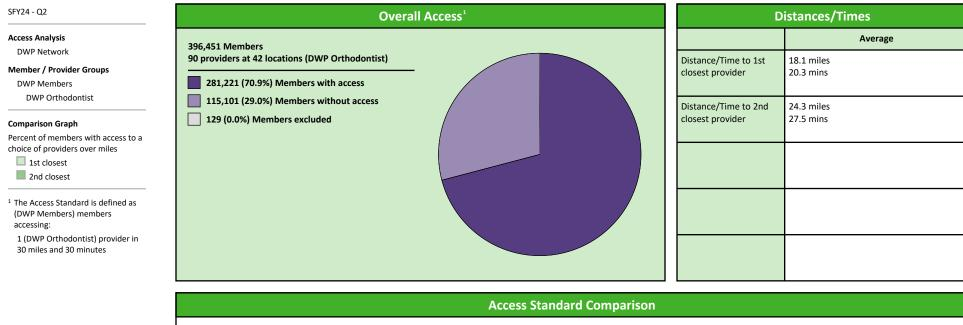


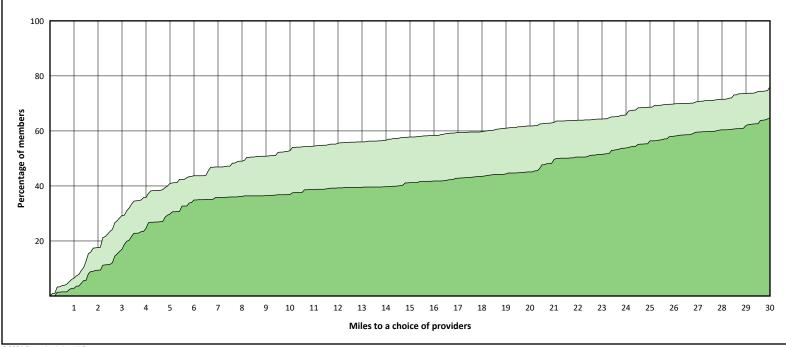
Access Overview 30 Miles - Endodontist



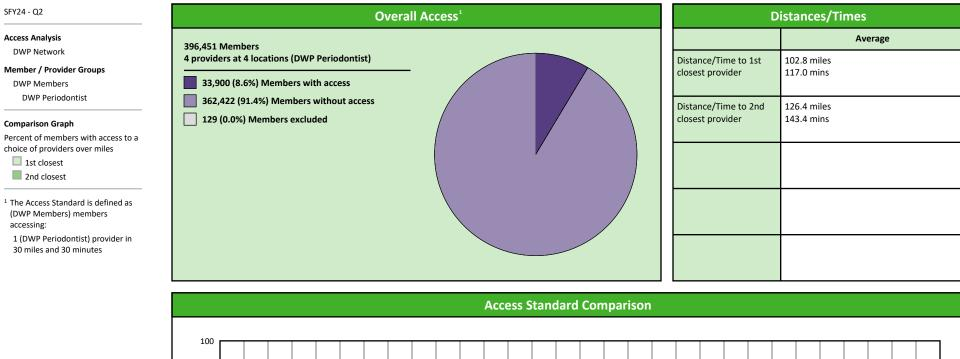


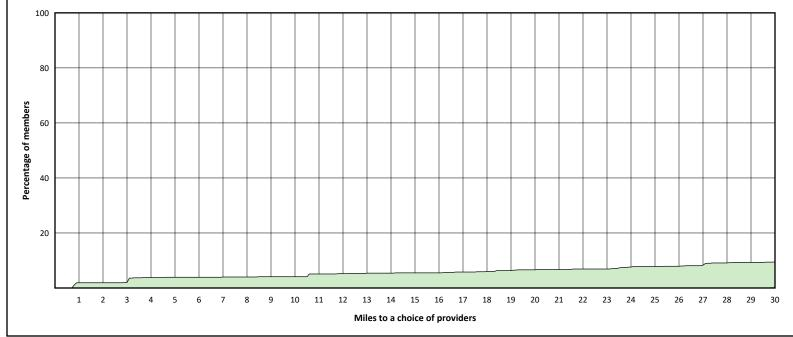
Access Overview 30 Miles - Orthodontist



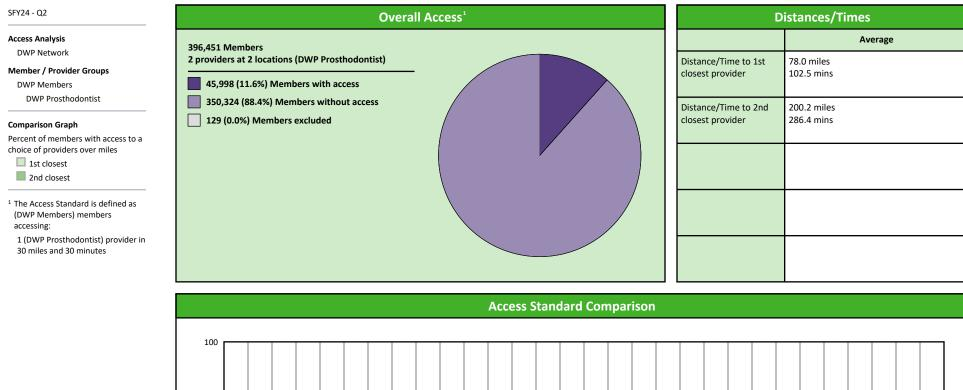


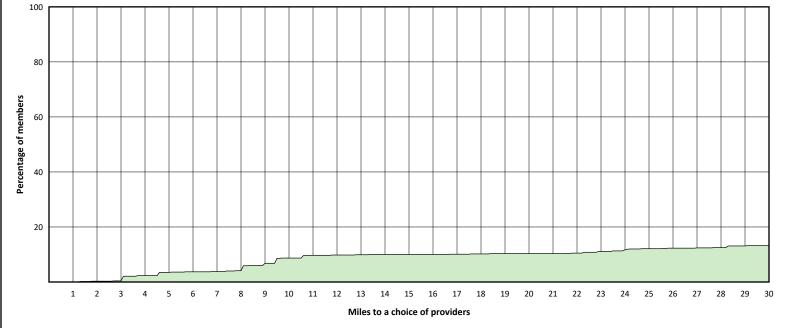
Access Overview 30 Miles - Periodontist



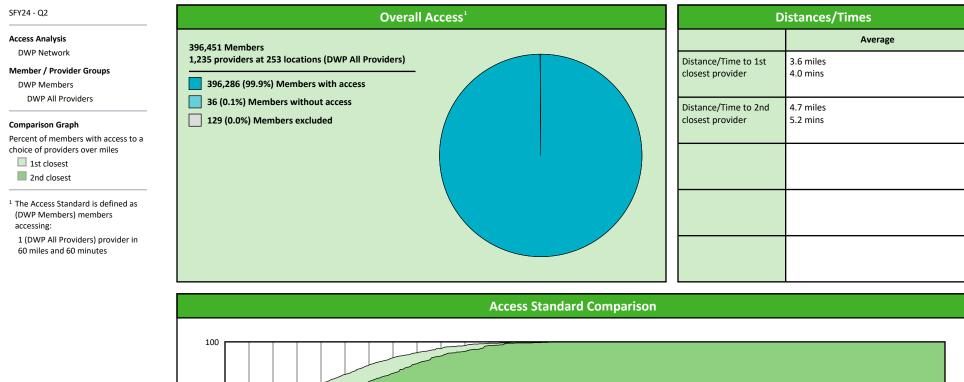


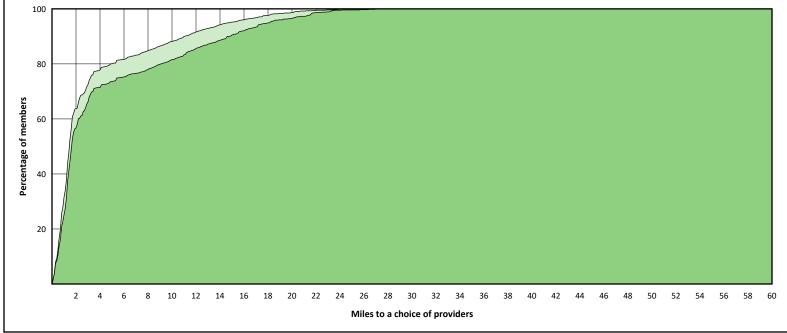
Access Overview 30 Miles - Prosthodontist



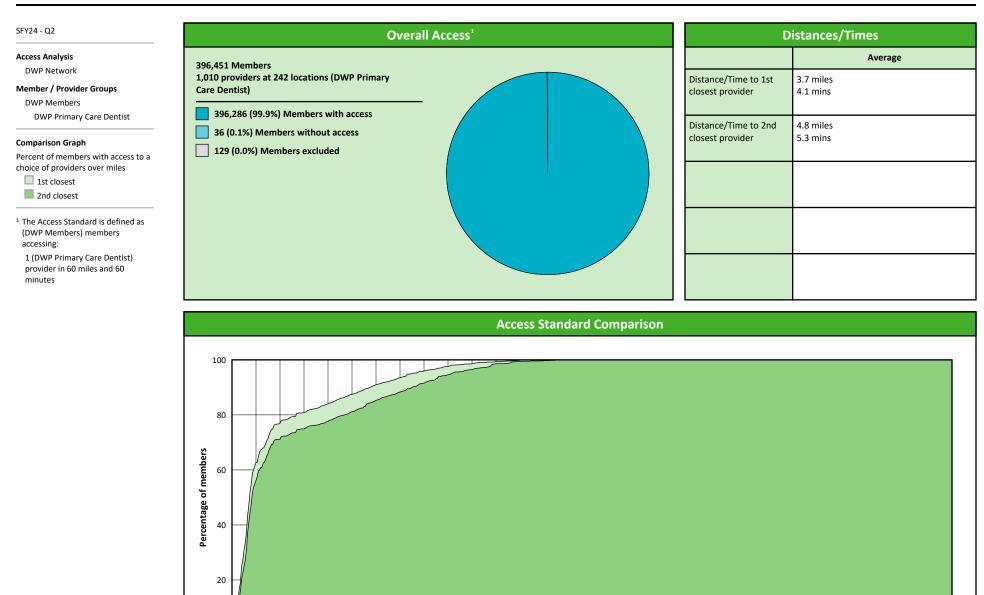


Access Overview 60 Miles - All Providers





Access Overview 60 Miles - Primary Care Dentist



20 22 24

26 28 30 32 34

Miles to a choice of providers

36 38

40

44

46

42

48 50 52

54 56 58 60

12 14 16 18

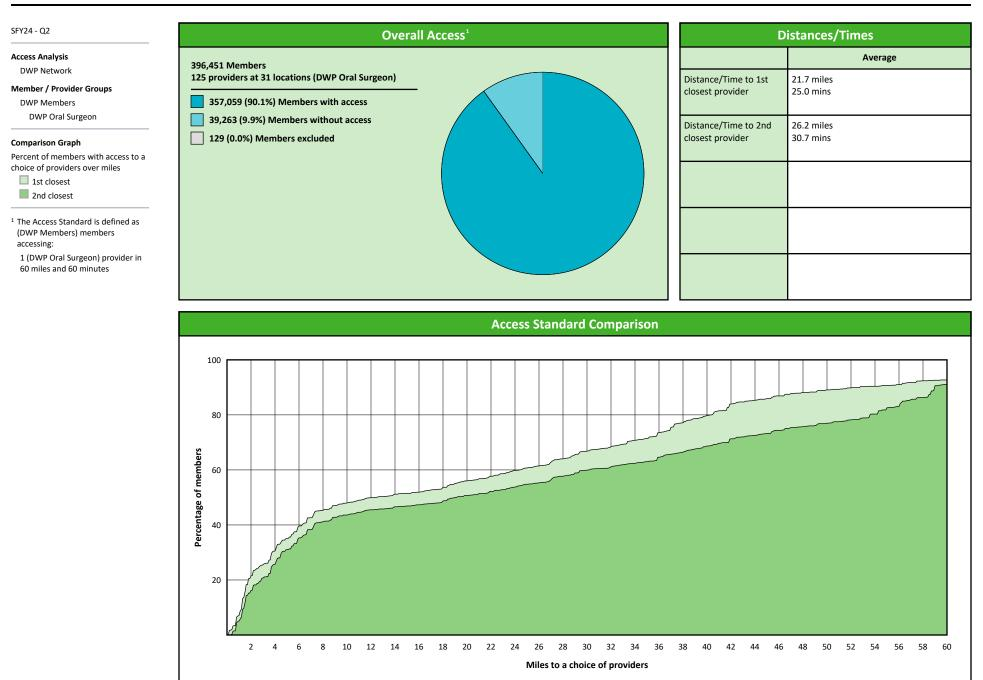
10

8

© 2024 Quest Analytics, LLC.


2 4 6

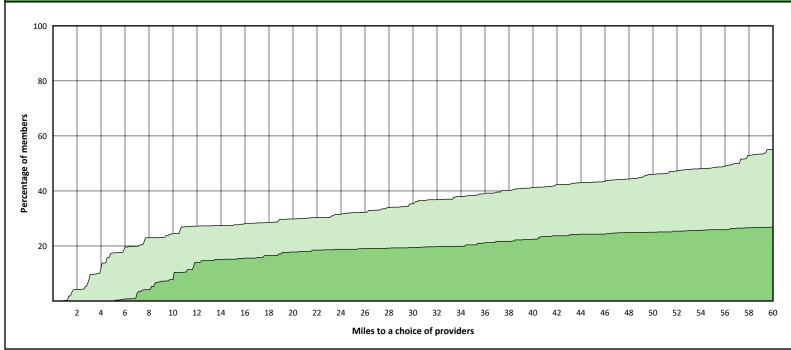
Access Overview 60 Miles - Oral Surgeon



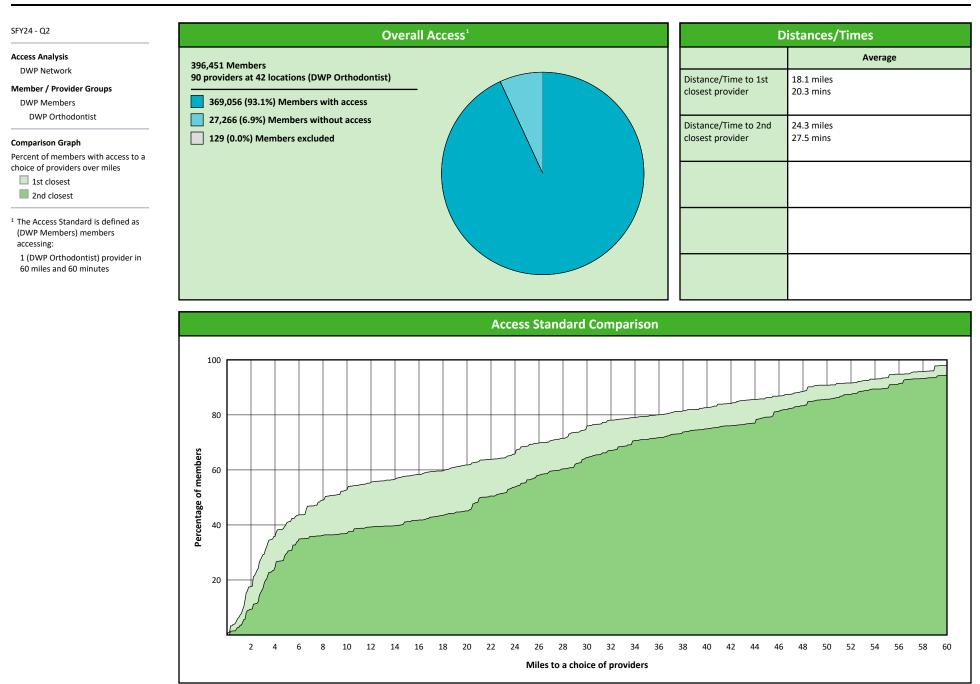
^{© 2024} Quest Analytics, LLC.

Access Overview 60 Miles - Endodontist

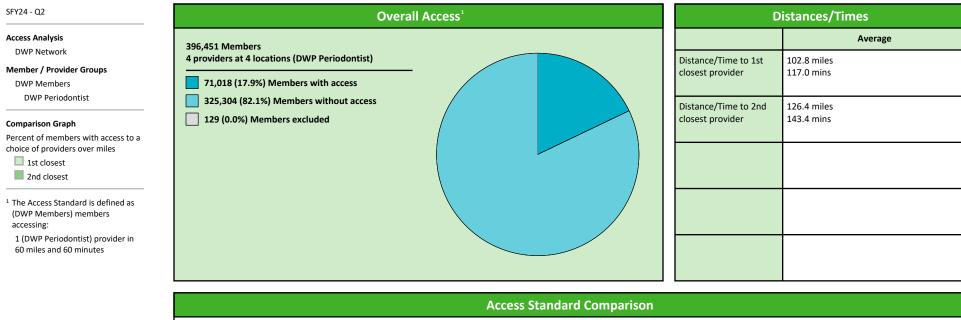


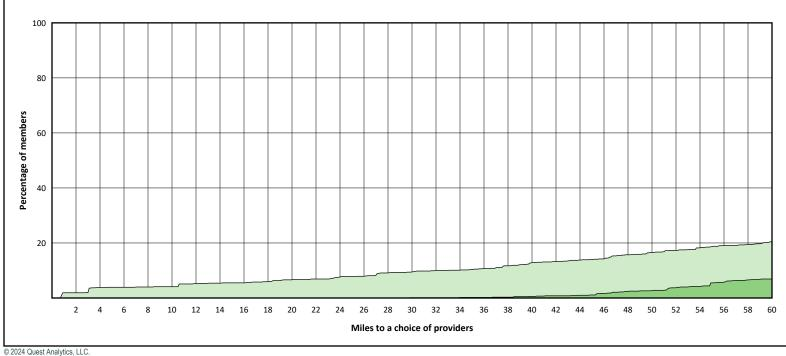


Access Overview 60 Miles - Orthodontist

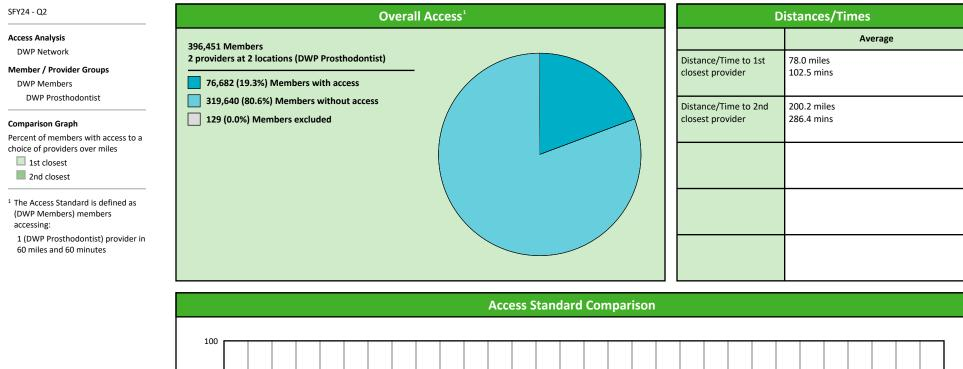


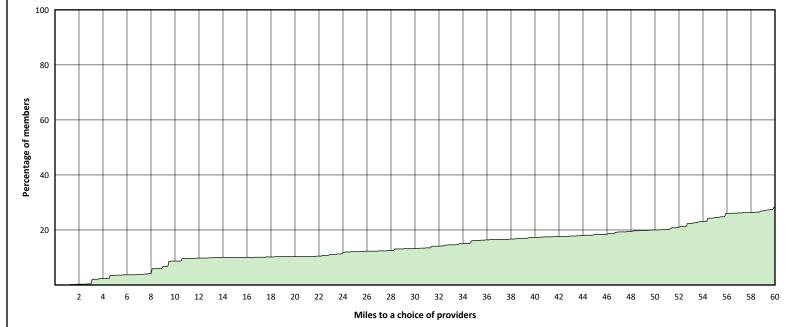
Access Overview 60 Miles - Periodontist



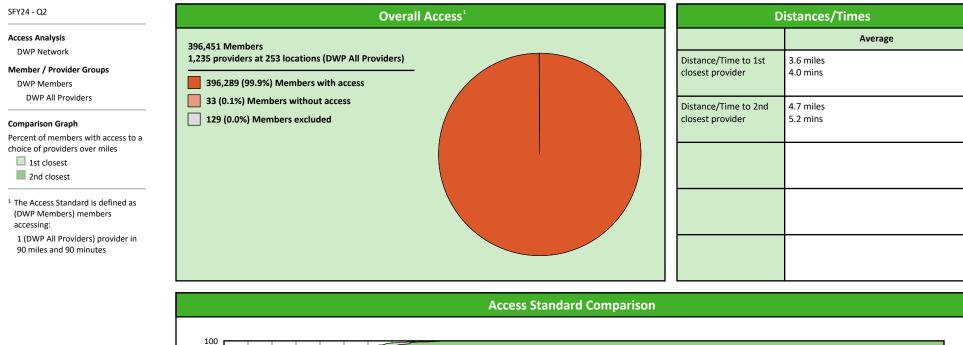


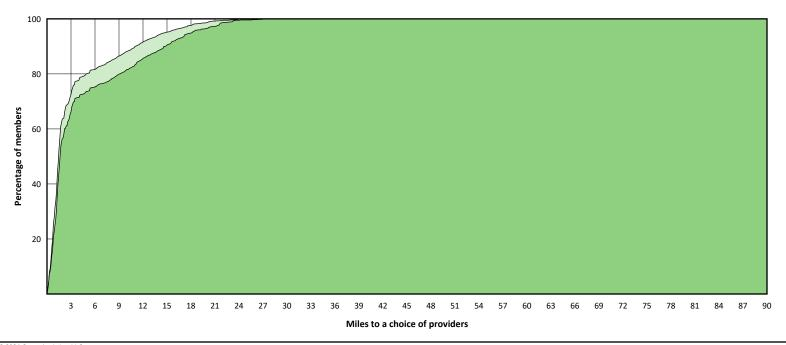
Access Overview 60 Miles - Prosthodontist



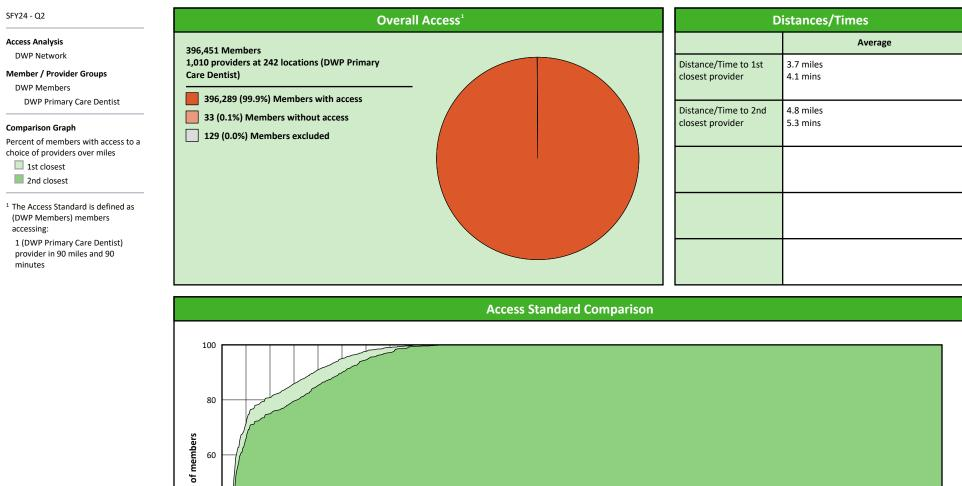


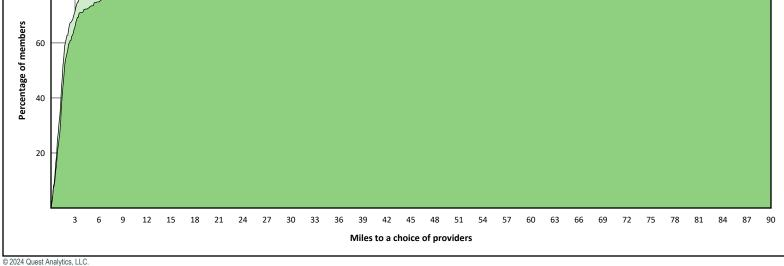
Access Overview 90 Miles - All Providers



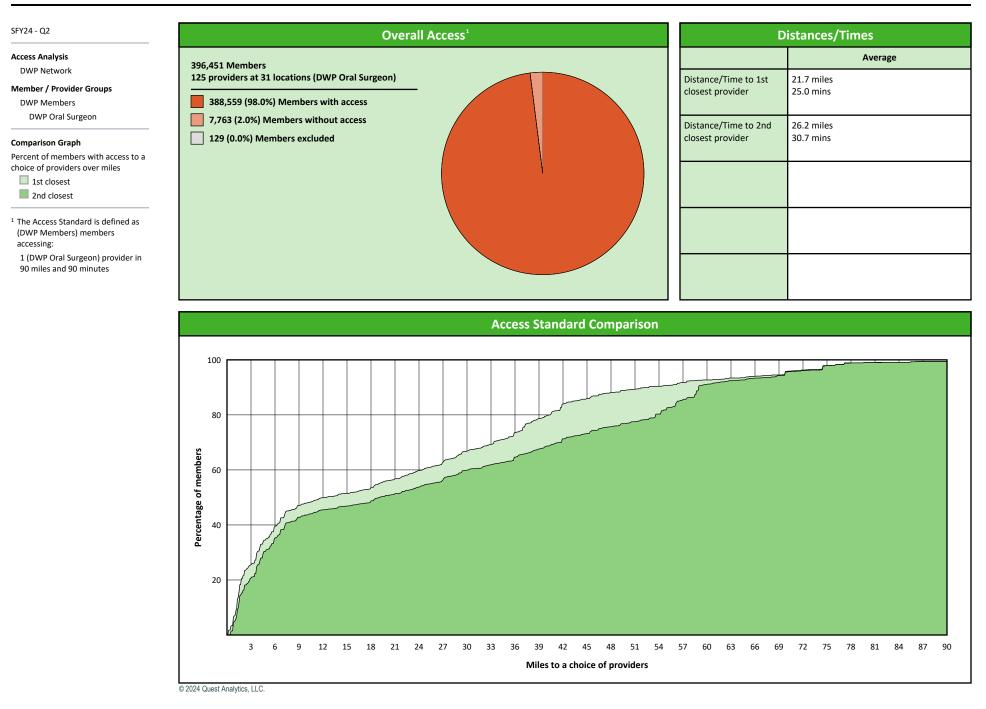


Access Overview 90 Miles - Primary Care Dentist

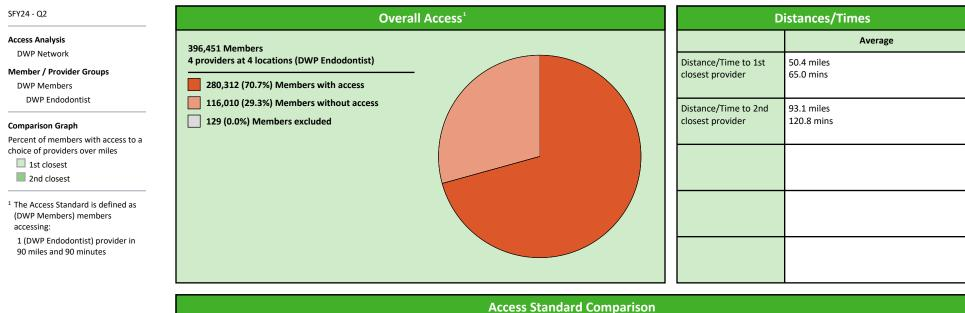


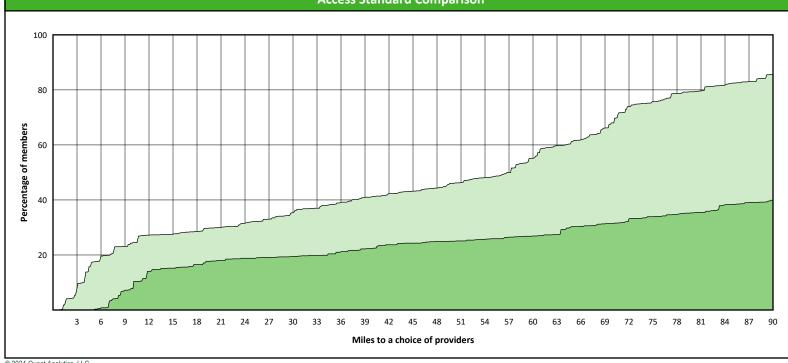


Access Overview 90 Miles - Oral Surgeon

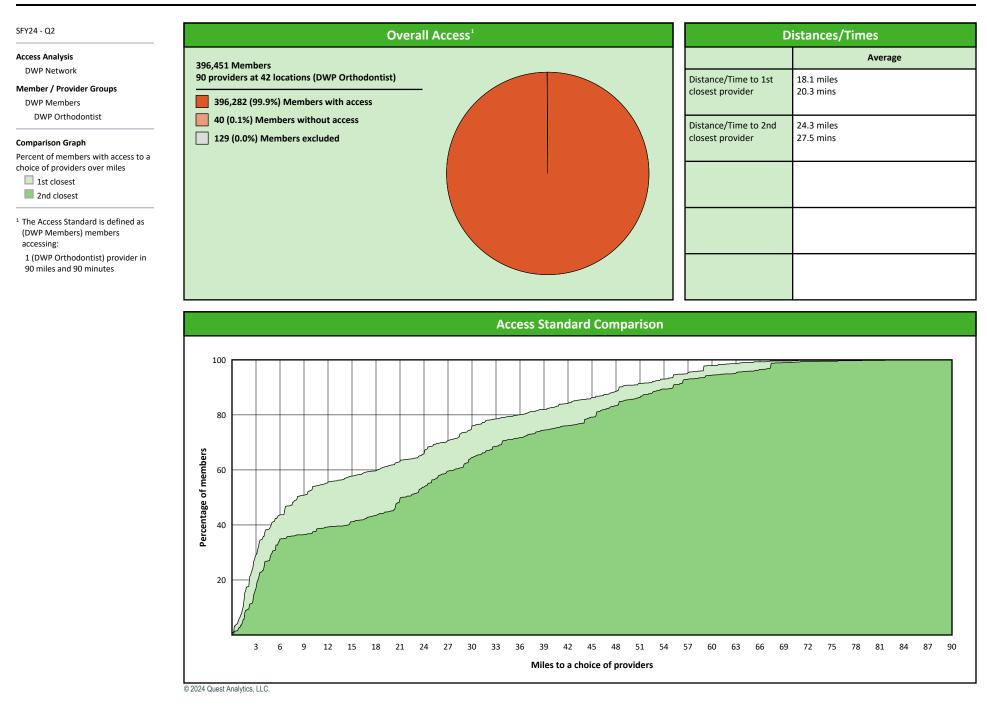


Access Overview 90 Miles - Endodontist




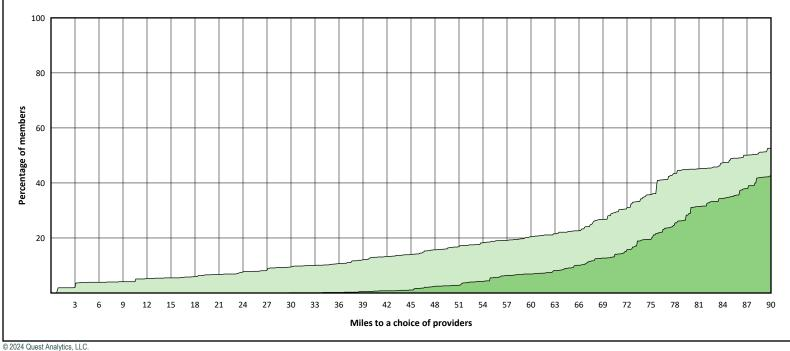


Access Overview 90 Miles - Orthodontist

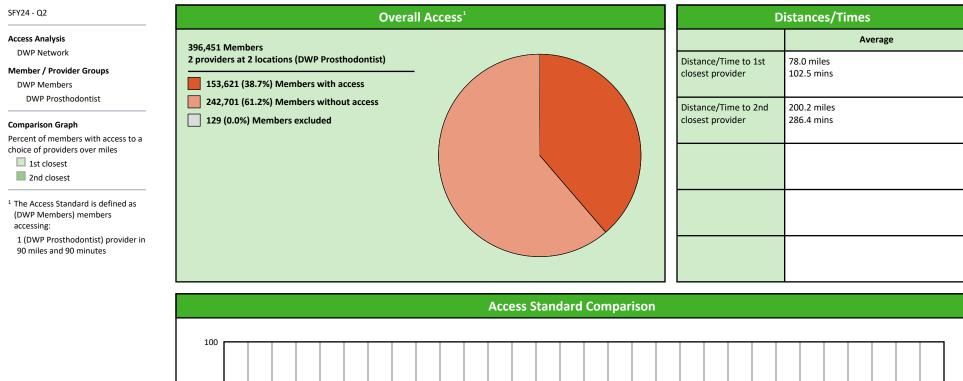


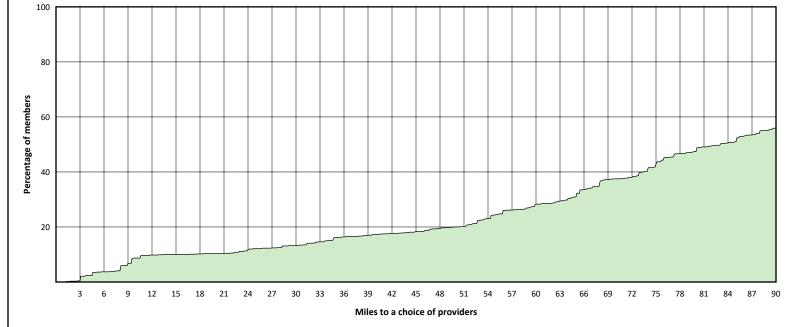
Access Overview 90 Miles - Periodontist





Access Overview 90 Miles - Prosthodontist



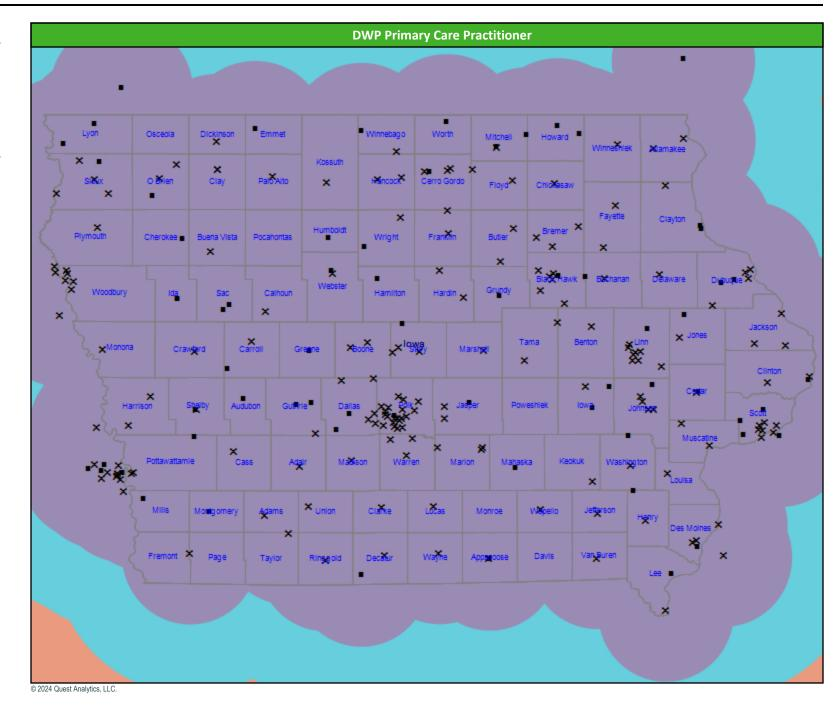


DWP Primary Care Dentist Access Map

SFY24 - Q2

DWP Primary Care Dentist

- 1,010 providers at 242 locations ■ Single providers (66)
- × Multiple providers (176)
- 30 mile radius
- 🔵 60 mile radius
- 90 mile radius



DWP Oral Surgeon Access Map

SFY24 - Q2

DWP Oral Surgeon

125 providers at 31 locations
Single providers (5)
X Multiple providers (26)
30 mile radius

60 mile radius


60 mile radius

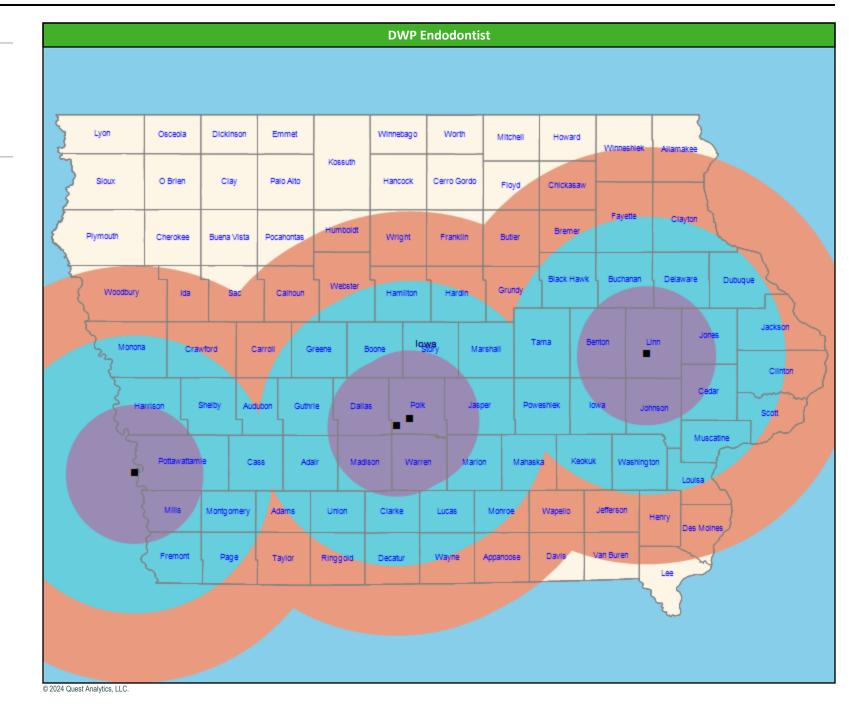
90 mile radius



DWP Endodontist Access Map

SFY24 - Q2



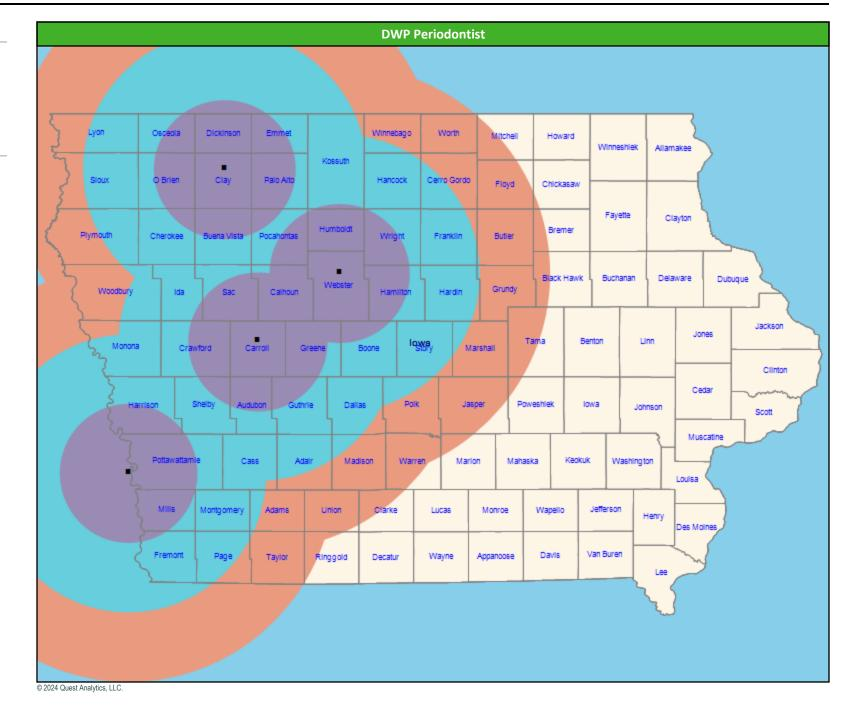


DWP Periodontist Access Map





- Single providers (4)
 Multiple providers (0)
 30 mile radius
- JU mile radius
- 0 60 mile radius
- 90 mile radius



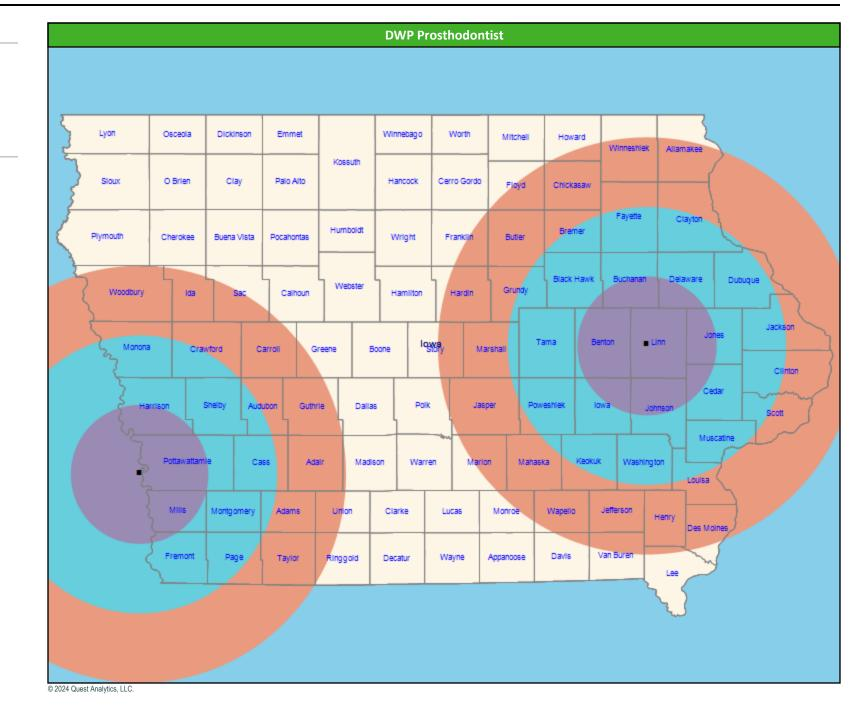
DWP Prosthodontist Access Map

SFY24 - Q2



imes Multiple providers (0)

- 30 mile radius
- 60 mile radius
- 90 mile radius



DWP Orthodontist Access Map

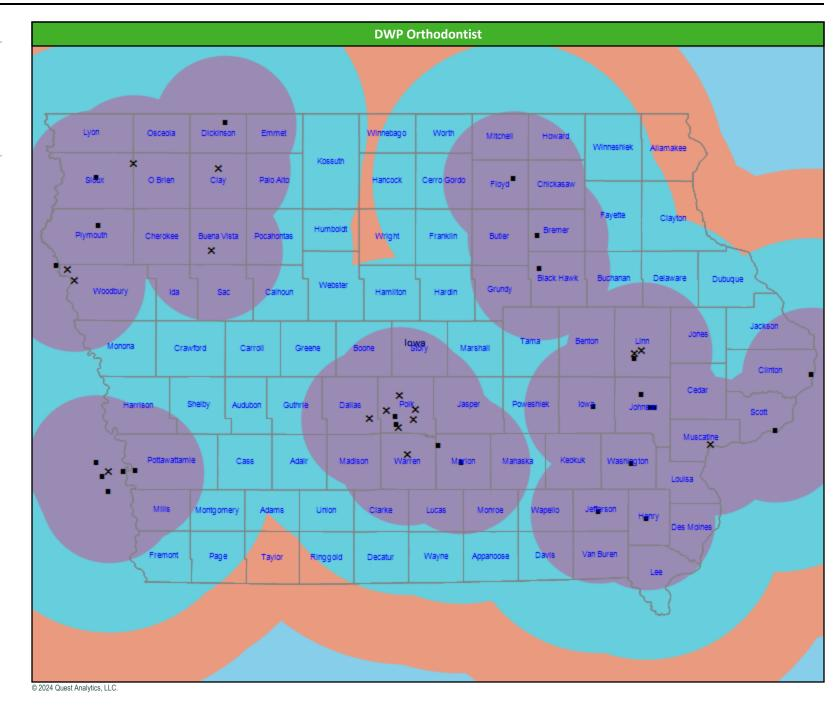


DWP Orthodontist

90 providers at 42 locations

Single providers (26)
Multiple providers (16)
30 mile radius
60 mile radius

90 mile radius



Access Summary By State

SFY24 - Q2	All Members													
Access Analysis DWP Network	Membe	Member		Provider		ess	Without Access		Counts ¹		Average Distance		Average Time	
	Group	#	Group	Standard	#	%	#	%	Р	L	1	2	1	
Member Group	DWP Members	396,322	DWP All Providers	1 in 30 miles and 3	396,240	99.9	82	0.1	1,235	253	3.6	4.7	4.0	
DWP Members			DWP Primary Care	1 in 30 miles and 3	396,240		82	0.1	1,010		3.7	4.8	4.1	
Provider Group			DWP Primary Care	1 in 60 miles and 6	396,286	99.9	36	0.1	1,010	242	3.7	4.8	4.1	
DWP All Providers			DWP Primary Care	1 in 90 miles and 9	396,289	99.9	33	0.1	1,010	242	3.7	4.8	4.1	
DWP Primary Care Dentist			DWP Oral Surgeon	1 in 30 miles and 3	250,014	63.1	146,308	36.9	125	31	21.7	26.2	25.0	
DWP Oral Surgeon			DWP Oral Surgeon	1 in 60 miles and 6	357,059	90.1	39,263	9.9	125	31	21.7	26.2	25.0	
DWP Endodontist				1 in 90 miles and 9	388,559	98.0		2.0	125	31	21.7	26.2		
DWP Orthodontist			Ū.	1 in 30 miles and 3	122,292	30.9	274,030	69.1	4	4	50.4	93.1	65.0	
DWP Periodontist			DWP Endodontist	1 in 60 miles and 6	176,881		219,441	55.4	4	4	50.4	93.1	65.0	
DWP Prosthodontist				1 in 90 miles and 9	280,312	70.7	116,010	29.3	4	4	50.4	93.1	65.0	
¹ Provider counts represent:			DWP Orthodontist	1 in 30 miles and 3	281,221	71.0	-	29.0	90	42	18.1	24.3	20.3	
P: Unique providers			DWP Orthodontist	1 in 60 miles and 6	369,056	93.1	27,266	6.9	90	42	18.1	24.3	20.3	
L: Unique provider locations			DWP Orthodontist	1 in 90 miles and 9	396,282	99.9	40	0.1	90	42	18.1	24.3	20.3	
			DWP Periodontist	1 in 30 miles and 3	33,900	8.6	362,422	91.4	4	4	102.8	126.4	117.0	
** These records have been excluded			DWP Periodontist	1 in 60 miles and 6	71,018	17.9	325,304	82.1	4	4	102.8	126.4	117.0	
from the analysis because of invalid zip codes.			DWP Periodontist	1 in 90 miles and 9	143,993		252,329	63.7	4	4	102.8	126.4	117.0	
invalid zip coucs.			DWP Prosthodo	1 in 30 miles and 3	45,998			88.4	2	2	78.0	200.2	102.5	
				1 in 60 miles and 6	76,682	19.3	319,640	80.7	2	2	78.0	200.2	102.5	
			DWP Prosthodo	1 in 90 miles and 9	153,621		242,701		2	2	78.0			

Key Geographic Areas												
State Name	ate	Member	Pi	ovider	With Acc	ess	Without A	cess	Average	Distance	Average Time	
	ame	#	Group	Standard	#	%	#	%	1	2	1	
lowa		396,273	DWP All Providers	1 in 30 miles and 30 mins	396,233	99.9	40	0.1	3.5	4.6	3.9	
			DWP Primary Care	1 in 30 miles and 30 mins	396,233	99.9	40	0.1	3.6	4.7	4.1	
			DWP Primary Care	1 in 60 miles and 60 mins	396,273	100.0	0	0.0	3.6	4.7	4.1	
			DWP Primary Care	1 in 90 miles and 90 mins	396,273	100.0	0	0.0	3.6	4.7	4.1	
			DWP Oral Surgeon	1 in 30 miles and 30 mins	250,010	63.1	146,263	36.9	21.6	26.2	25.0	
			DWP Oral Surgeon	1 in 60 miles and 60 mins	357,050	90.1	39,223	9.9	21.6	26.2	25.0	
			DWP Oral Surgeon	1 in 90 miles and 90 mins	388,547	98.1	7,726	1.9	21.6	26.2	25.0	
			DWP Endodontist	1 in 30 miles and 30 mins	122,290	30.9	273,983	69.1	50.4	93.1	64.9	
			DWP Endodontist	1 in 60 miles and 60 mins	176,878	44.6	219,395	55.4	50.4	93.1	64.9	
			DWP Endodontist	1 in 90 miles and 90 mins	280,309	70.7	115,964	29.3	50.4	93.1	64.9	
			DWP Orthodontist	1 in 30 miles and 30 mins	281,216	71.0	115,057	29.0	18.1	24.3	20.3	
			DWP Orthodontist	1 in 60 miles and 60 mins	369,049	93.1	27,224	6.9	18.1	24.3	20.3	
			DWP Orthodontist	1 in 90 miles and 90 mins	396,271	99.9	2	0.1	18.1	24.3	20.3	
			DWP Periodontist	1 in 30 miles and 30 mins	33,898	8.6	362,375	91.4	102.8	126.4	116.9	
			DWP Periodontist	1 in 60 miles and 60 mins	71,015	17.9	325,258	82.1	102.8	126.4	116.9	
			DWP Periodontist	1 in 90 miles and 90 mins	143,990	36.3	252,283	63.7	102.8	126.4	116.9	

Access Summary By City

SFY24 - Q2	All Members												
Access Analysis	Member		Provider		With Access		Without Access		Counts ¹		Average Distance		Average Time
DWP Network	Group	#	Group	Standard	#	%	#	%	Р	L	1	2	1
Member Group	DWP Members	396,322	DWP All Providers	1 in 30 miles and 3	396,240	99.9	82	0.1	1,235	253	3.6	4.7	4.0
DWP Members			DWP Primary Care	1 in 30 miles and 3	396,240	99.9	82	0.1	1,010	242	3.7	4.8	4.1
Provider Group			DWP Primary Care	1 in 60 miles and 6	396,286	99.9	36	0.1	1,010	242	3.7	4.8	4.1
DWP All Providers DWP			DWP Primary Care	1 in 90 miles and 9	396,289	99.9	33	0.1	1,010	242	3.7	4.8	4.1
Primary Care Dentist			DWP Oral Surgeon	1 in 30 miles and 3	250,014	63.1	146,308	36.9	125	31	21.7	26.2	25.0
DWP Oral Surgeon			DWP Oral Surgeon	1 in 60 miles and 6	357,059	90.1	39,263	9.9	125	31	21.7	26.2	25.0
DWP Endodontist				1 in 90 miles and 9	388,559	98.0	7,763	2.0	125	31	21.7	26.2	25.0
DWP Orthodontist			Ŭ,	1 in 30 miles and 3	122,292	30.9	274,030	69.1	4	4	50.4	93.1	65.0
DWP Periodontist			DWP Endodontist	1 in 60 miles and 6	176,881	44.6	-	55.4	4	4	50.4	93.1	65.0
DWP Prosthodontist			DWP Endodontist	1 in 90 miles and 9	280,312	70.7	116,010	29.3		4	50.4	93.1	65.0
¹ Provider counts represent:			DWP Orthodontist	1 in 30 miles and 3	281,221	71.0	-	29.0	90	42	18.1	24.3	20.3
P: Unique providers			DWP Orthodontist	1 in 60 miles and 6	369,056	93.1	27,266	6.9	90	42	18.1	24.3	20.3
L: Unique provider locations			DWP Orthodontist	1 in 90 miles and 9	396,282	99.9	40	0.1	90	42	18.1	24.3	20.3
			DWP Periodontist	1 in 30 miles and 3	33,900	8.6	362,422	91.4	4	4	102.8	126.4	117.0
** These records have been excluded			DWP Periodontist	1 in 60 miles and 6	71,018	17.9	-	82.1	4	4	102.8	126.4	117.0
from the analysis because of invalid zip codes.			DWP Periodontist	1 in 90 miles and 9	143,993	36.3	252,329	63.7	4	4	102.8	126.4	117.0
invalid zip codes.				1 in 30 miles and 3	45,998		-		2	2	78.0	200.2	102.5
			DWP Prosthodo	1 in 60 miles and 6	76,682	19.3	319,640		2	2	78.0	200.2	102.5
				1 in 90 miles and 9	153,621				2	2	78.0		102.5

Key Geographic Areas												
	Member	Provider			cess	Without A	ccess	Average	Distance	Average Time		
City	#	Group	Standard	#	%	#	%	1	2	1		
Des Moines, IA	41,874	DWP All Providers	1 in 30 miles and 30 mins	41,874	100.0	0	0.0	1.5	1.5	2.2		
		DWP Primary Care	1 in 30 miles and 30 mins	41,874	100.0	0	0.0	1.5	1.5	2.2		
		DWP Primary Care	1 in 60 miles and 60 mins	41,874	100.0	0	0.0	1.5	1.5	2.2		
		DWP Primary Care	1 in 90 miles and 90 mins	41,874	100.0	0	0.0	1.5	1.5	2.2		
		DWP Oral Surgeon	1 in 30 miles and 30 mins	41,874	100.0	0	0.0	4.9	4.9	7.2		
		DWP Oral Surgeon	1 in 60 miles and 60 mins	41,874	100.0	0	0.0	4.9	4.9	7.2		
		DWP Oral Surgeon	1 in 90 miles and 90 mins	41,874	100.0	0	0.0	4.9	4.9	7.2		
		DWP Endodontist	1 in 30 miles and 30 mins	41,874	100.0	0	0.0	3.8	9.4	6.7		
		DWP Endodontist	1 in 60 miles and 60 mins	41,874	100.0	0	0.0	3.8	9.4	6.7		
		DWP Endodontist	1 in 90 miles and 90 mins	41,874	100.0	0	0.0	3.8	9.4	6.7		
		DWP Orthodontist	1 in 30 miles and 30 mins	41,874	100.0	0	0.0	2.8	3.7	4.3		
		DWP Orthodontist	1 in 60 miles and 60 mins	41,874	100.0	0	0.0	2.8	3.7	4.3		
		DWP Orthodontist	1 in 90 miles and 90 mins	41,874	100.0	0	0.0	2.8	3.7	4.3		
		DWP Periodontist	1 in 30 miles and 30 mins	0	0.0	41,874	100.0	74.0	77.9	96.3		
		DWP Periodontist	1 in 60 miles and 60 mins	0	0.0	41,874	100.0	74.0	77.9	96.3		
		DWP Periodontist	1 in 90 miles and 90 mins	7,940	19.0	33,934	81.0	74.0	77.9	96.3		